EVALUATION REPORT OF UNION CORRUGATING COMPANY 'TS-324 PANEL'


FLORIDA BUILDING CODE 7TH EDITION (2020) FLORIDA PRODUCT APPROVAL FL 9555.9-R5 STRUCTURAL COMPONENTS ROOF DECK

Prepared For: Union Corrugating Company 701 S. King St. Fayetteville, NC 28301 Telephone: (910) 483-0479 Fax: (910) 483-1091

Prepared By:
Bala Sockalingam, Ph.D., P.E.
Florida Professional Engineer #62240
1216 N Lansing Ave., Suite C
Tulsa, OK 74106
Telephone: (918) 492-5992
FAX: (866) 366-1543

This report consists of
Evaluation Report (3 Pages including cover)
Installation Details (2 Pages)
Load Span Tables (2 Pages)

Report No. C2373-9 Date: 8.8.2020



Manufacturer: Union Corrugating Company

Product Name: TS-324

Panel Description: Standing seam panel with 24" wide coverage and 3" high ribs

Materials: Min 24 or 22 ga. with galvalume coated steel (ASTM A792) or painted

steel (ASTM A755) ($F_y = 50 \text{ ksi}$). Corrosion resistant as per FBC 2020

Section 1507.4.3.

Support Description: Min 16 ga., 50 ksi steel section (Must be designed by others)

Slope: 1/4:12 or greater in accordance with FBC 2020 Section 1507.4.2

Design Uplift Pressure: Allowable uplift loads are shown in the load span tables for 24 and 22

ga. panels with RollLok, TripleLok and Quadlok Seams fastened with

MPS 600 or BA Series clips. Maximum panel span is 5'.

The allowable uplift loads were determined from ASTM E1592 testing and are applicable for the panel and panel to clip connection. Clip fastener, purlin, frames and support connections must be designed to resist all loads. The factors of safety were determined in accordance with FBC 2020 Section 1504.9, ASTM E1592 test standard and the procedures of Section I6.3.1, K2.1.1 and K2.1.2 of the AISI S100-16.

Panel Attachment: MPS 600 or BA clips with minimum (2) 1/4"-14 x 1-1/2" SDS per clip

at each support. Clips and fasteners are corrosion resistant as per FBC

2020 Section 1506.7 and 1507.4.4, respectively.

Test Standards: Roof assembly tested in accordance with ASTM E1592-98 or E1592-

01 'Test Method for Structural Performance of Sheet Metal Roof and Siding Systems by Uniform Static Air Pressure Difference' and FM

4470 Section 5.5 'Resistance to Foot Traffic'.

Test Equivalency: The test procedures in ASTM E1592-98 or E1592-01 comply with test

procedures prescribed in ASTM E1592-05(2012).

The test procedure in FM 4470 (1992) comply with test procedure prescribed in FM 4470 (2016) Section 4.6 'Resistance to Foot Traffic'.

Code Compliance: The product described herein has demonstrated compliance with FBC

2020 Section 1507.4.

Product Limitations: Design wind loads shall be determined for each project in accordance

with FBC 2020 Section 1609 or ASCE 7-16 using allowable stress design. The maximum support spacing listed herein shall not be exceeded. The design uplift pressure for reduced support spacing may

FL 9555.9-R5 C2373-9 8.8.2020 Page 3 of 3

be computed using rational analysis prepared by a Florida Professional Engineer or based on Union Corrugating load span tables. This evaluation report is not applicable in High Velocity Hurricane Zone. Fire classification is not within scope of this Evaluation Report. Refer to FBC 2020 Section 1505 and current approved roofing materials directory or ASTM E108/UL790 report from an accredited laboratory for fire ratings of this product.

Supporting Documents: ASTM E1592 Test Reports

ENCON Technology Inc.

Project No. C596, Reporting Date 10/28/98 Project No. C739, Reporting Date 7/28/99 Project No. C1417-1, Reporting Date 1/20/06 Project No. C1417-2, Reporting Date 1/23/06 Project No. C1417-4, Reporting Date 1/25/06

Project No. C1672-1, -2 & -3, Reporting Date 4/12/02, Revised Date

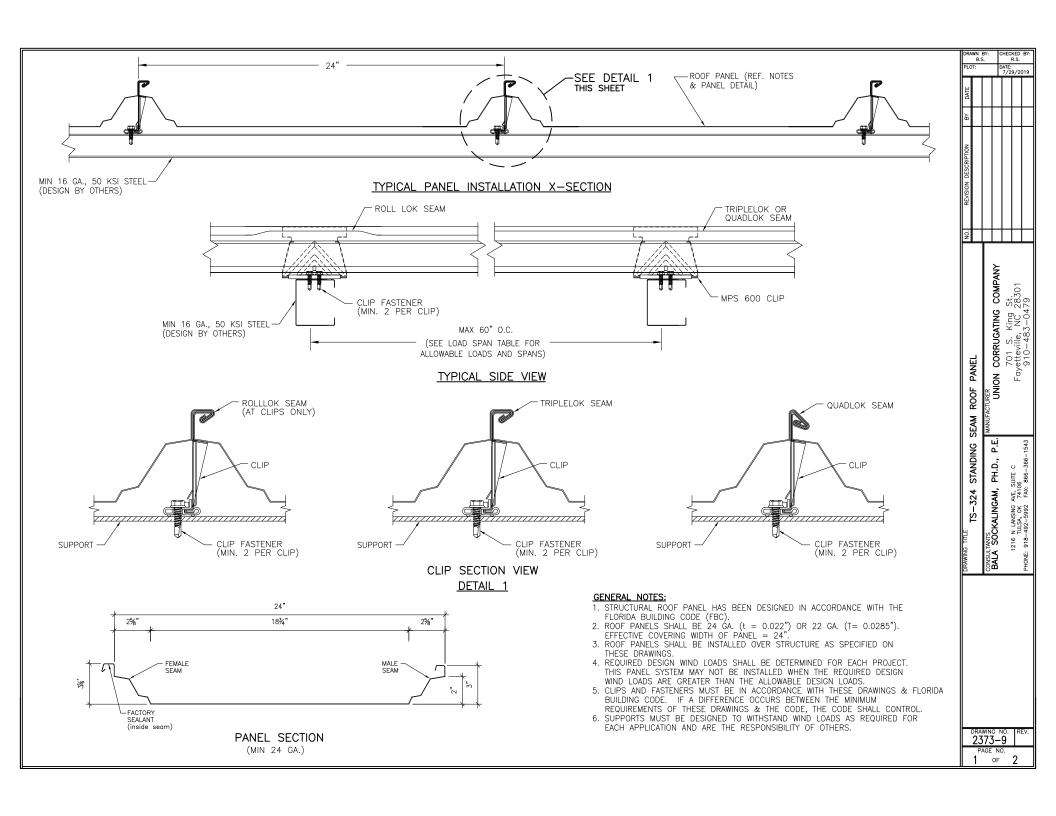
9/29/09

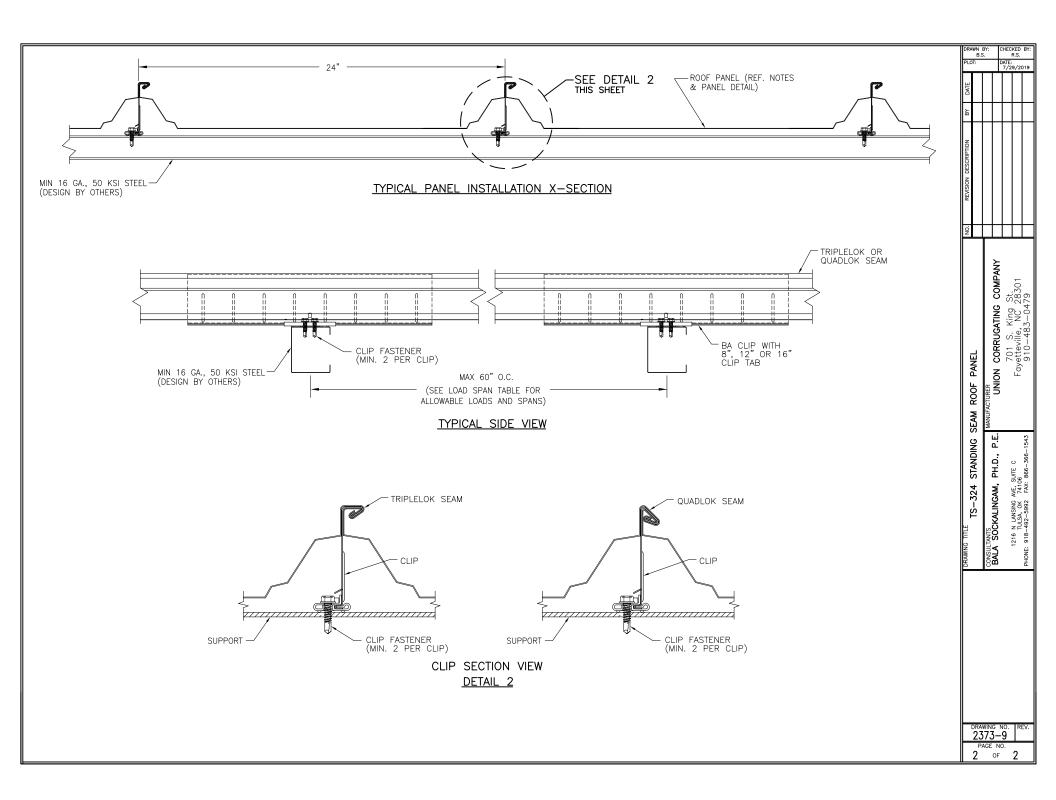
FM 4470 Test Report ENCON Technology Inc.

C1669-1, Reporting Date 9/30/09

(Union Corrugating Company is authorized to use Building Research

System's Test Reports)





UNION CORRUGATING COMPANY

TS-324 Panel Uplift Loads With MPS 600 Series Clips

Seam	Span (ft)	Allowable Uplift Load (psf)		
		24 ga.	22 ga.	
RollLok	2	61.1		
	2.5	55.6	57.2	
	3	47.2	52.5	
	3.5	40.4	47.8	
	4	35.4	42.3	
	4.5	31.4	37.6	
	5	28.3	33.8	
TripleLok	2	85.5		
	2.5	78.4	59.8	
	3	71.3	55.6	
	3.5	61.1	51.5	
	4	53.5	47.3	
	4.5	47.6	43.2	
	5	42.8	39.0	
QuadLok	2	108.8		
	2.5	99.7		
	3	89.8		
	3.5	77.0		
	4	67.4		
	4.5	59.9		
	5	53.9		

Notes:

- 1. The allowable uplift loads were determined from ASTM E1592 testing and are applicable for the panel and panel to clip connection. Clip fastener, purlin, frames and support connections must be designed to resist all loads imposed on the panel.
- 2. The factor of safety was determined in accordance with the procedures of Section I6.3.1, K2.1.1 and K2.1.2 of the AISI S100-16.
- 3. The factor of safety for 24 ga. TS-324 panels varied between 1.702 and 1.715.
- 4. The factor of safety for 22 ga. TS-324 panels was 2.0.
- 5. Panels must be installed as per Evaluation Report FL 9555.9 and Union's current installation procedure.
- 6. MPS 600 Series Clip: MPS 602, 602-3, 603, 603-3, 604, 604-3, 605, 605-3, 607, 608, 609.
- 7. Three or more spans condition.



1216 N Lansing Ave., Suite C Tulsa, Ok 74106 918 492 5992

Bala Sockalingam, Ph.D., P.E. FL 62240

UNION CORRUGATING COMPANY 24 Ga. TS-324 Panel Uplift Loads With BA Series Clips

Seam	Span	Allowable Uplift Load (psf)		
	(ft)	BA-602-8 or	BA-602-12 or	BA-602-16 or
		BA-603-8	BA-603-12	BA-603-16
TripleLok	2	106.0	127.8	149.7
	2.5	97.0	116.8	136.6
	3	86.4	102.6	118.7
	3.5	74.1	87.9	101.7
	4	64.8	76.9	89.0
	4.5	57.6	68.4	79.1
	5	51.9	61.5	71.2
QuadLok	2	144.8	183.3	
	2.5	132.2	166.8	
	3	114.4	140.7	
	3.5	98.1	120.6	
	4	85.8	105.5	
	4.5	76.3	93.8	
	5	68.7	84.4	

Notes:

- 1. The allowable uplift loads were determined from ASTM E1592 testing and are applicable for the panel and panel to clip connection. Clip fastener, purlin, frames and support connections must be designed to resist all loads imposed on the panel.
- 2. The factor of safety was determined in accordance with the procedures of Section I6.3.1, K2.1.1 and K2.1.2 of the AISI S100-16.
- 3. The factor of safety for 24 ga. TS-324 panels varied between 1.702 and 1.709.
- 4. Panels must be installed as per Evaluation Report FL 9555.9 and Union's current installation procedure.
- 5. The clip tab width for the following clips are as follows:

BA-602-8 or BA-603-8: 8"

BA-602-12 or BA-603-12: 12"

BA-602-16 or BA-603-16: 16"

6. Three or more spans condition.

